

## **RAYAN CLAIMS VICTORY** During the August heat Rayan Ahmed carded a score of 2 under Par 69 to win the Trump

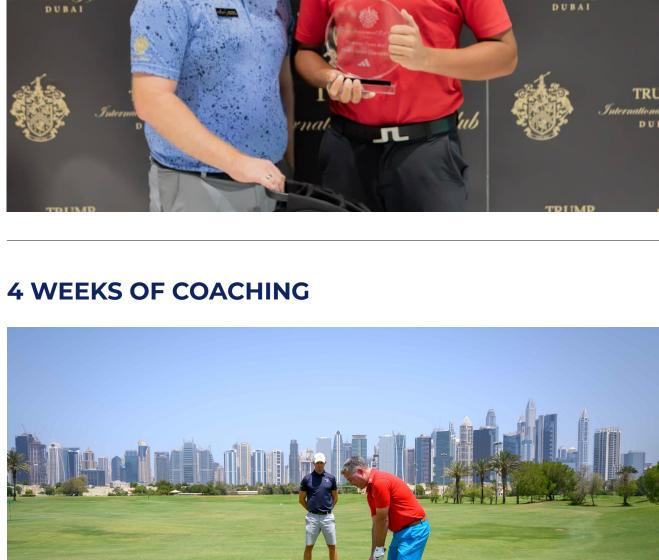
**ACADEMY UPDATES** 

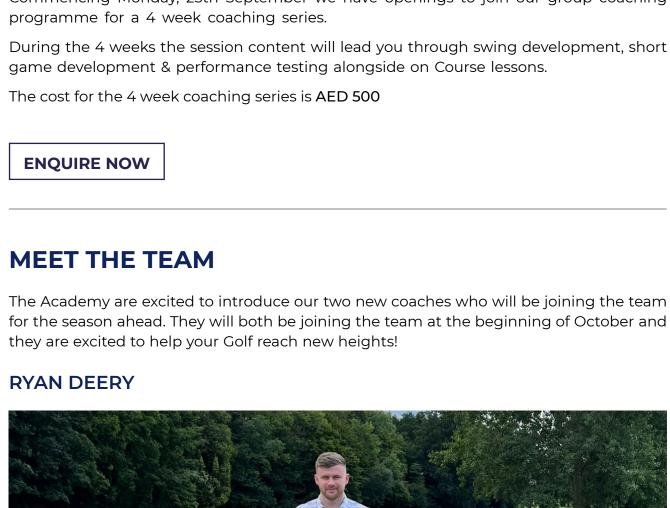
to share some updates from the academy.

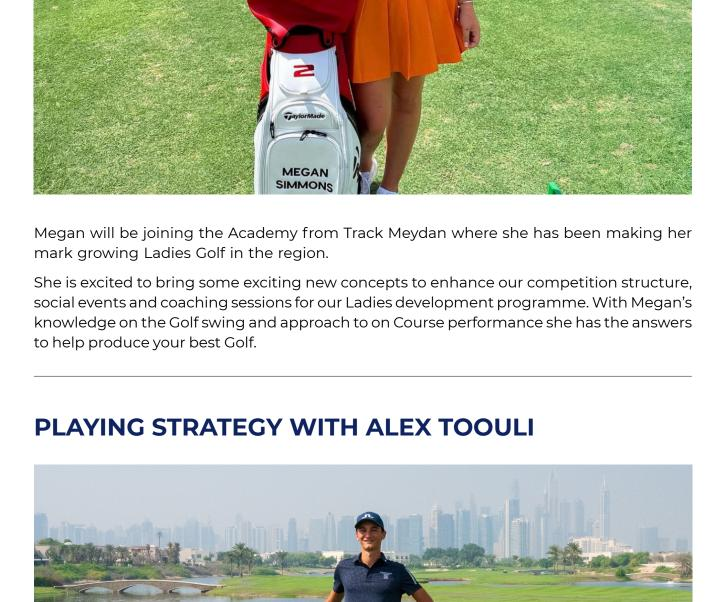
International Men's Summer Open. Rayan has come off a strong season winning the EGF Junior Order of Merit and is already showing great signs for the season ahead.

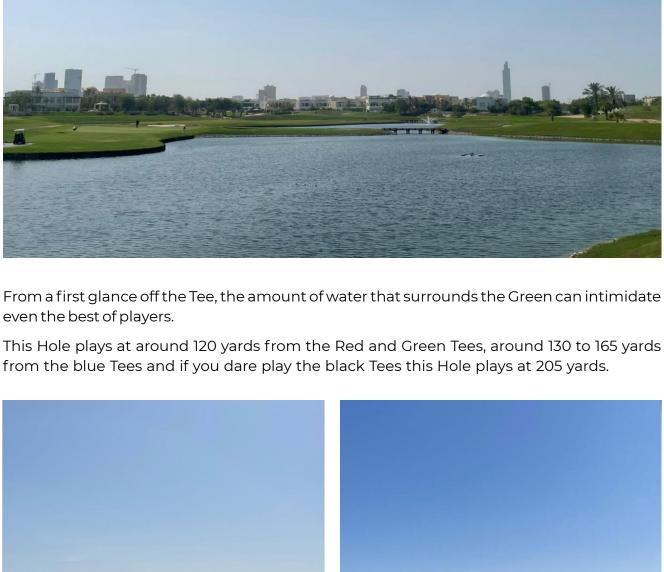
With the new season under way and the cooler weather around the corner we would like

**TRUMP** TRUMP









as quick as possible The wind will play a big part in your club selection. You must take into consideration the pin position on this shot. Do not fall into the trap of just aiming straight at the Hole when the pin might be right on the front edge of the Green and you don't have much room to land the ball near the Hole. Sometimes aiming slightly away from the flag to keep your ball dry is a better option. For an on Course lesson where we can create a strategy to suit your game follow the link **ENQUIRE NOW COACHING CORNER WITH MICHAEL HARDEN** 

Club selection is key on this Hole but before you choose what club you hit there are a few

Remember that you must select the club on carry not on total distance. As there is no way of running the ball on to the Green so you must think about which club will help you hit the ball far enough to land the ball on the Green from a great height to help the ball stop

Preparation and strategy is crucial to get through this Hole unscathed.

things you must consider.

from going to the right, which creates the over-the-top swing.

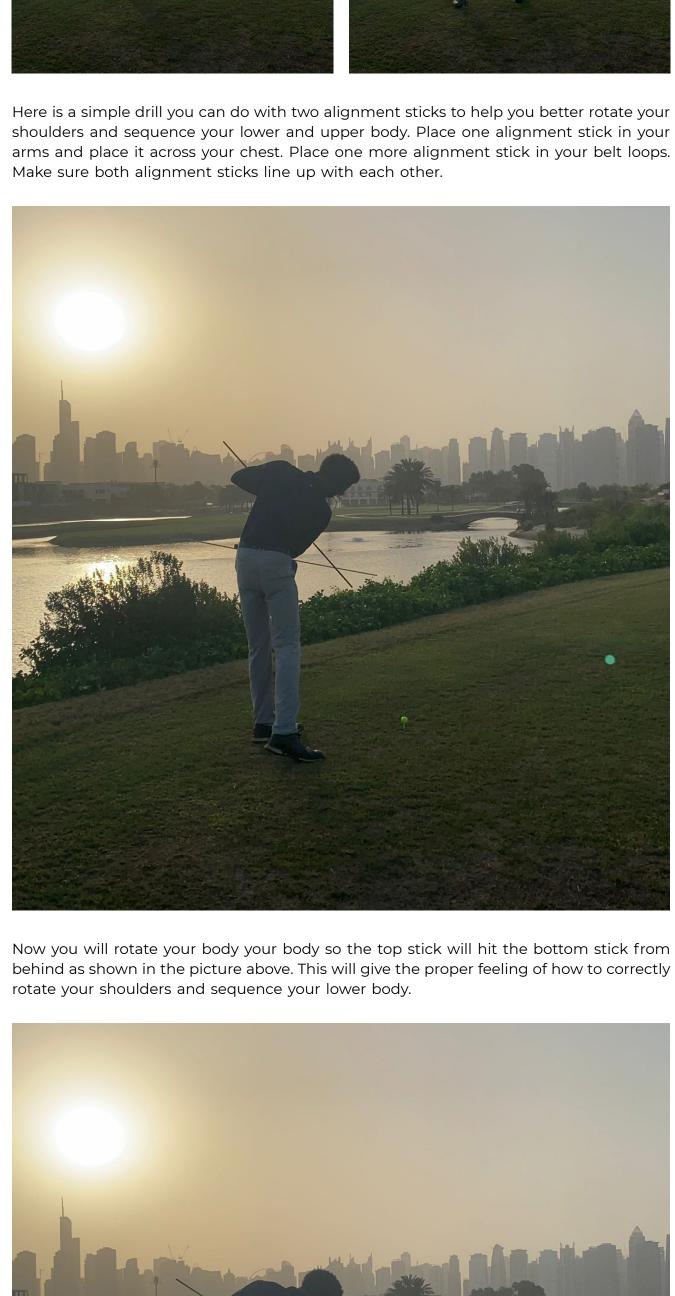
STRENGTHEN THE FACE

once the club is parallel to the ground.

SEQUENCING FROM THE TOP

The first and most common reason I see why people swing over-the-top is because of an open clubface in the backswing. As shown in this photo the club face is rotated open during the backswing. From here you will feel the need to swing to the left to stop the ball

In the photo shown above, would be an example of a square to slightly closed clubface position. The position you would want to look for is the club face matching your spine angle



if the drill is done incorrectly then the top stick will miss the bottom stick signalling poor

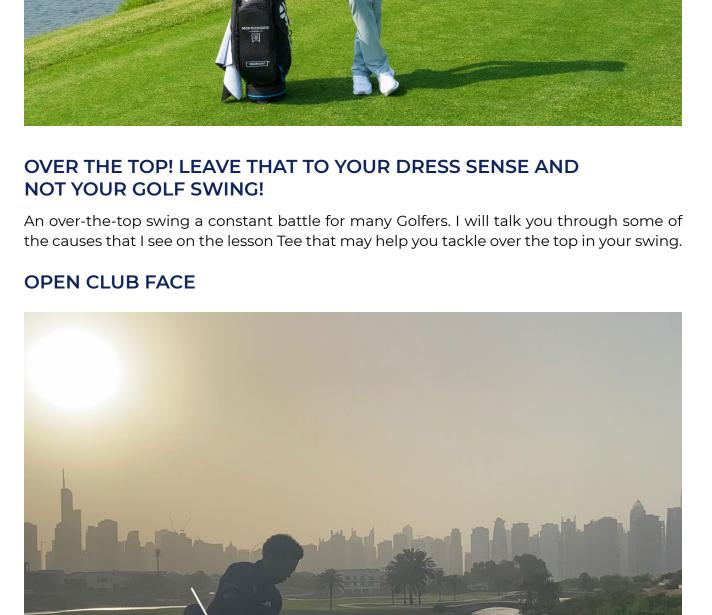
sequencing and shoulder rotation.

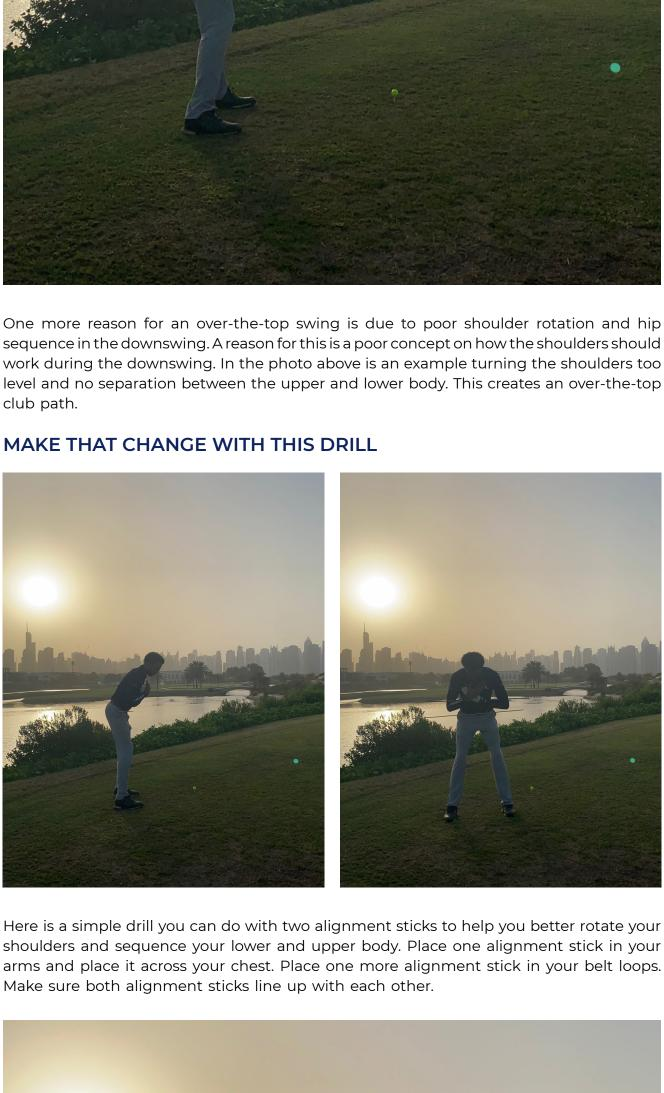
Commencing Monday, 25th September we have openings to join our group coaching

Ryan joins the Academy after spending the past 7 years creating a successful Academy at Steevanage Country Club in England UK. He is an expert within Junior coaching and is excited to bring his ideas and experience to help enhance our development programmes. Ryans' outlook on Golf coaching is to create functional mechanics and teach you how to bring the best out of your performance. His experience assessing physical screening tests and expertise using of Trackman data allows him to pin point a players keys to function and success. **MEGAN SIMMONS** 

13TH HOLE | LUCKY FOR SOME? TRY HAVING A STRATEGY AND TAKE LUCK OUT THE EQUATION 13th Hole, a beautiful Par 3 with an island green surrounded by water that can make or break a round.

The view from the Tees can make it look like you don't have too much space to work with. The landing zone looks pretty small from back here but when you get down to the Green you realise there is more space than you think. Should you miss the Green there are a few bailout areas for you to work with around the Green that should be taken into consideration when approaching this shot. The two misses that keep you on grass is to the right of the Green and behind the Green. Hitting it short is not an option on this Hole unless you packed your scuba gear in your Golf bag.





By fixing the issues listed we can get into a better position on the downswing where the club is coming into the ball more on plane to even slightly inside as demonstrated in the

To learn how to make these changes in your game contact me directly and I will get you

picture above.

**ENQUIRE NOW** 

on plane.